

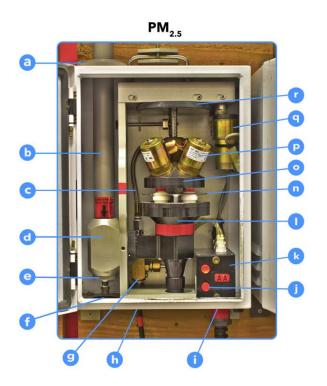
IMPROVE is a collaborative association of state, tribal, and federal agencies, and international partners. US Environmental Protection Agency is the primary funding source, with contracting and research support from the National Park Service. The Air Quality Group (AQG) at the University of California, Davis provides field maintenance and operator support, sample handling, elemental analysis, and data processing; Research Triangle Institute (RTI) performs ions analysis, and Desert Research Institute (DRI) performs carbon analysis. IMPROVE data and documentation are available


from the website http://vista.cira.colostate.edu/improve/ maintained by the Cooperative Institute for Research in the Atmosphere (CIRA).

For questions or problems with optical or scene monitoring equipment, contact Mark Tigges, Air Resource Specialists, For Collins, CO at 970-224-9300. For questions or problems with air sampler controllers, filters or flow checks, contact Air Quality Group, UC Davis at 530-752-1123, or visit http://airquality.crocker.ucdavis.edu/improve/resources-operators/









- a. stack compression sleeve
- **b.** inlet stack
- c. braided hose
- d. inlet tee
- e. tee plug
- f. black cap
- g. flow control valve
- h. pump hose connector
- i. module cable connector
- . motor control buttons
- k. electronics box (E-Box)
- . cyclone
- m. funnel
- n. cartridge with 4 filter cassettes
- o. solenoid manifold
- p. solenoid valve (4)
- q. motor assembly to raise solenoid manifold
- handwheel to raise solenoid manifold

IMPROVE operator training videos: http://airquality.crocker.ucdavis.edu/improve/resources-operators

UC Davis General Lab: 530-752-1123





Disengaging Manifold Motor to Manually Raise/Lower the Manifold



Locate the motor assembly in the module.



Spin the hand wheel to the right to lower the manifold.



Separate the motor assembly from the coupling sliding the assembly down. Then pivot it towards to the hand wheel.



The spinning direction to raise and lower the manifold is opposite for the D module.



A gentle wiggle may be required to slide the assembly up or down.



If the motor starts to work again it can be reengaged with the hand wheel. Pivot the motor assembly back to its original location.



For the A, B, and C modules spin the hand wheel to the left to raise the manifold.



Rotate the hand wheel until the coupling snaps into alignment.

Electronics-Box Replacement (For A,B, and C modules. For the D module skip steps 3 and 9)



Disconnect the Orifice (ORI) and Cyclone (CYC) hoses by depressing the metal clasp and pulling on the hose.



Disconnect the grey cable located on top of the box by turning the metal collar counter-clockwise.



Disconnect the grey module cable at the bottom of the module, by turning the connector body counter-clockwise.



Loosen the brass knobs located on the black electronics box.



Remove old electronics box and insert the new box.




Tighten the brass knobs.

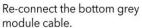


Re-connect grey cable on the top of the box.



(line up the key and keyway when connecting the electronic connectors)







IMPROVE operator training videos: http://airquality.crocker.ucdavis.edu/improve/resources-operators

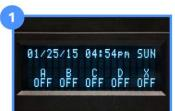
UC Davis General Lab: 530-752-1123





Change Date / Time on Controller

(If the current time on your site is off by more than 5 minutes please call the Air Quality Group.)



Press **'Enter'** on the controller keypad to view the *Main Menu*.



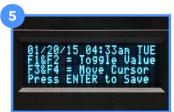
If necessary change the *GMT time zone offset* using **'F1'** and **'F2'** to increase and decrease hours.

Press 'F3' to select plus or minus.

Press 'Enter' to continue.



Press 'F2' for Change Date & Time



Use **'F1'** and **'F2'** to set the current month. Then press **'F4'** to move onto the placeholder value for day, year, and time.

Press 'F3' to select previous placeholder values and 'Enter' to save.

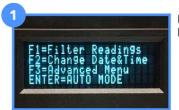


Look up your time zone on the reference map and note the corresponding GMT offset in **Bold**.



Press 'Enter' once more to return to Auto Mode

Change Operator Initials on Controller



Press 'Enter' on the controller keypad to view the Main Menu.



Select which operator initial to edit or add. (1, 2, or 3)



Press 'F3' for Advanced Menu and type the code '1123'.

(Do not press **'enter'** after putting in the code as this will return to the Main Menu)

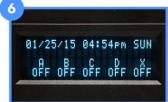


Use 'F1' and 'F2' to set the first character. Press 'F4' to select the next character placeholder and adjust accordingly with 'F1' and 'F2'.

Press 'Enter' to save.



Press 'F3' to select Operator Initials



Press 'Enter' twice more to return to Auto Mode.

UC Davis General Lab: 530-752-1123

IMPROVE operator training videos: http://airquality.crocker.ucdavis.edu/improve/resources-operators





JANUARY 2018

SUNDAY	MONDAY	TUESDAY	WEDNESDAY	THURSDAY	FRIDAY	SATURDAY
31	New Year's Day 1	3-2-2 Week 2 2 2-3-2 Week 3	3	4	5	6
	Alternate Sample Change Day	Special cartridge change: move cassette 3 from old cartridge to new. IMPROVE Particle Sampling Day	Alternate Sample Change Day	Alternate Sample Change Day	IMPROVE Particle Sampling Day	
7	8	3-2-2 Week 3 2-3-2 Week 1	10	11	12	13
	IMPROVE Particle Sampling Day	Change IMPROVE Particle cartridges	Alternate Sample Change Day	IMPROVE Particle Sampling Day		
14	Martin Luther King, Jr. Day	3-2-2 Week 1 2-3-2 Week 2	17	18	19	20
IMPROVE Particle Sampling Day	Alternate Sample Change Day	Change IMPROVE Particle cartridges	IMPROVE Particle Sampling Day			IMPROVE Particle Sampling Day
21	22	3-2-2 Week 2 23 2-3-2 Week 3 Special cartridge change: move cassette 3 from old cartridge to new.	24	25	26	27
Alternate Sample Change Day	Alternate Sample Change Day	IMPROVE Particle Sampling Day	Alternate Sample Change Day	Alternate Sample Change Day	IMPROVE Particle Sampling Day	
28	29	3-2-2 Week 3 2-3-2 Week 1	31	1	DECEMBER 2017 S M T W T F S 1 2 3 4 5 6 7 8 9 10 11 12 13 14 15 16	FEBRUARY 2018 S M T W T F S 1 2 3 4 5 6 7 8 9 10 11 12 13 14 15 16 17
	IMPROVE Particle Sampling Day	Change IMPROVE Particle cartridges	Alternate Sample Change Day	IMPROVE Particle Sampling Day	17 18 19 20 21 22 23 24 31 25 26 27 28 29 30	18 19 20 21 22 23 24 25 26 27 28





FEBRUARY 2018

SUNDAY	MONDAY	TUESDAY	WEDNESDAY	THURSDAY	FRIDAY	SATURDAY
28	29	3-2-2 Week 3 2-3-2 Week 1	31	1	2	3
	IMPROVE Particle Sampling Day	Change IMPROVE Particle cartridges	Alternate Sample Change Day	IMPROVE Particle Sampling Day		
4	5	3-2-2 Week 1 6 2-3-2 Week 2	7	8	9	10
IMPROVE Particle Sampling Day	Alternate Sample Change Day	Change IMPROVE Particle cartridges	IMPROVE Particle Sampling Day			IMPROVE Particle Sampling Day
11	12	3-2-2 Week 2 2-3-2 Week 3 Special cartridge change: move cassette 3 from old cartridge to new.	14	15	16	17
Alternate Sample Change Day	Alternate Sample Change Day	IMPROVE Particle Sampling Day	Alternate Sample Change Day	Alternate Sample Change Day	IMPROVE Particle Sampling Day	
18	President's Day 19	3-2-2 Week 3 2-3-2 Week 1	21	22	23	24
	IMPROVE Particle Sampling Day	Change IMPROVE Particle cartridges	Alternate Sample Change Day	IMPROVE Particle Sampling Day		
25 IMPROVE Particle	26 Alternate Sample	3-2-2 Week 1 27 2-3-2 Week 2 Change IMPROVE	28 IMPROVE Particle	1	JANUARY 2018 S M T W T F S 1 2 3 4 5 6 7 8 9 10 11 12 13 14 15 16 17 18 19 20 21 22 23 24 25 26 27	MARCH 2018 S M T W T F S 1 2 3 4 5 6 7 8 9 10 11 12 13 14 15 16 17 18 19 20 21 22 23 24
Sampling Day	Change Day	Particle cartridges	Sampling Day		28 29 30 31	25 26 27 28 29 30 31



MARCH 2018

SUNDAY	MONDAY	TUESDAY	WEDNESDAY	THURSDAY	FRIDAY	SATURDAY
FEBRUARY 2018 S M T W T F S 1 2 3 4 5 6 7 8 9 10 11 12 13 14 15 16 17 18 19 20 21 22 23 24 25 26 27 28	APRIL 2018 S M T W T F S 1 2 3 4 5 6 7 8 9 10 11 12 13 14 15 16 17 18 19 20 21 22 23 24 25 26 27 28 29 30	3-2-2 Week 1 2-3-2 Week 2 Change IMPROVE Particle cartridges	IMPROVE Particle Sampling Day	1	2	IMPROVE Particle Sampling Day
4 Alternate Sample	5 Alternate Sample	3-2-2 Week 2 2-3-2 Week 3 Special cartridge change: move cassette 3 from old cartridge to new. IMPROVE Particle	7 Alternate Sample	8 Alternate Sample	9 IMPROVE Particle	10
Change Day 11	Change Day 12 IMPROVE Particle	Sampling Day 3-2-2 Week 3 2-3-2 Week 1 Change IMPROVE	Change Day 14 Alternate Sample	Change Day 15 IMPROVE Particle	Sampling Day 16	17
18 IMPROVE Particle Sampling Day	Sampling Day 19 Alternate Sample Change Day	Particle cartridges 3-2-2 Week 1 2-3-2 Week 2 Change IMPROVE Particle cartridges	Change Day 21 IMPROVE Particle Sampling Day	Sampling Day 22	23	24 IMPROVE Particle Sampling Day
25 Alternate Sample Change Day	Alternate Sample Change Day	3-2-2 Week 2 27 2-3-2 Week 3 Special cartridge change: move cassette 3 from old cartridge to new. IMPROVE Particle Sampling Day	Alternate Sample Change Day	Alternate Sample Change Day	30 IMPROVE Particle Sampling Day	31






APRIL 2018

	SUNDAY	MONDAY	TUESDAY	WEDNESDAY	THURSDAY	FRIDAY	SATURDAY
	1	2	3-2-2 Week 3 2-3-2 Week 1	4	5	6	7
•		IMPROVE Particle Sampling Day	Change IMPROVE Particle cartridges	Alternate Sample Change Day	IMPROVE Particle Sampling Day		
	8	9	3-2-2 Week 1 2-3-2 Week 2	11	12	13	14
	IMPROVE Particle Sampling Day	Alternate Sample Change Day	Change IMPROVE Particle cartridges	IMPROVE Particle Sampling Day			IMPROVE Particle Sampling Day
	15	16	3-2-2 Week 2 2-3-2 Week 3 Special cartridge change: move cassette 3 from old cartridge to new.	18	19	20	21
	Alternate Sample Change Day	Alternate Sample Change Day	IMPROVE Particle Sampling Day	Alternate Sample Change Day	Alternate Sample Change Day	IMPROVE Particle Sampling Day	
	22	23	3-2-2 Week 3 2-3-2 Week 1	25	26	27	28
		IMPROVE Particle Sampling Day	Change IMPROVE Particle cartridges	Alternate Sample Change Day	IMPROVE Particle Sampling Day		
	29	30	3-2-2 Week 1 1 2-3-2 Week 2	2	3	MARCH 2018 S M T W T F S 1 2 3 4 5 6 7 8 9 10 11 12 13 14 15 16 17	MAY 2018 S M T W T F S 1 2 3 4 5 6 7 8 9 10 11 12 13 14 15 16 17 18 19
	IMPROVE Particle Sampling Day	Alternate Sample Change Day	Change IMPROVE Particle cartridges	IMPROVE Particle Sampling Day		18 19 20 21 22 23 24 25 26 27 28 29 30 31	20 21 22 23 24 25 26 27 28 29 30 31



MAY 2018

	SUNDAY	MONDAY	TUESDAY	WEDNESDAY	THURSDAY	FRIDAY	SATURDAY
	29	30	3-2-2 Week 1 1 2-3-2 Week 2	2	3	4	5
•	IMPROVE Particle Sampling Day	Alternate Sample Change Day	Change IMPROVE Particle cartridges	IMPROVE Particle Sampling Day			IMPROVE Particle Sampling Day
	6	7	3-2-2 Week 2 2-3-2 Week 3 Special cartridge change: move cassette 3 from old cartridge to new.	9	10	11	12
	Alternate Sample Change Day	Alternate Sample Change Day	IMPROVE Particle Sampling Day	Alternate Sample Change Day	Alternate Sample Change Day	IMPROVE Particle Sampling Day	
	13	14	3-2-2 Week 3 2-3-2 Week 1	16	17	18	19
		IMPROVE Particle Sampling Day	Change IMPROVE Particle cartridges	Alternate Sample Change Day	IMPROVE Particle Sampling Day		
	20	21	3-2-2 Week 1 2-3-2 Week 2	23	24	25	26
	IMPROVE Particle Sampling Day	Alternate Sample Change Day	Change IMPROVE Particle cartridges	IMPROVE Particle Sampling Day			IMPROVE Particle Sampling Day
	27	Memorial Day 28	3-2-2 Week 2 2-3-2 Week 3 Special cartridge change: move cassette 3 from old cartridge to new.	30	31	**************************************	JUNE 2018 S M T W T F S 1 2 3 4 5 6 7 8 9 10 11 12 13 14 15 16
	Alternate Sample Change Day	Alternate Sample Change Day	IMPROVE Particle Sampling Day	Alternate Sample Change Day	Alternate Sample Change Day	22 23 24 25 26 27 28 29 30	17 18 19 20 21 22 23 24 25 26 27 28 29 30




JUNE 2018

	SUNDAY	MONDAY	TUESDAY	WEDNESDAY	THURSDAY	FRIDAY	SATURDAY
	MAY 2018 S M T W T F S 1 2 3 4 5	JULY 2018 S M T W T F S 1 2 3 4 5 6 7	3-2-2 Week 2 2-3-2 Week 3	30	31	1	2
•	6 7 8 9 10 11 12 13 14 15 16 17 18 19 20 21 22 23 24 25 26	8 9 10 11 12 13 14 15 16 17 18 19 20 21 22 23 24 25 26 27 28	Special cartridge change: move cassette 3 from old cartridge to new. IMPROVE Particle	Altamanta Cananta	Altamata Canada	IMPROVE Particle	
	27 28 29 30 31	29 30 31	Sampling Day	Alternate Sample Change Day	Alternate Sample Change Day	Sampling Day	
	3	4	3-2-2 Week 3 2-3-2 Week 1	6	7	8	9
		IMPROVE Particle Sampling Day	Change IMPROVE Particle cartridges	Alternate Sample Change Day	IMPROVE Particle Sampling Day		
	10	11	3-2-2 Week 1 2-3-2 Week 2	13	14	15	16
	IMPROVE Particle Sampling Day	Alternate Sample Change Day	Change IMPROVE Particle cartridges	IMPROVE Particle Sampling Day			IMPROVE Particle Sampling Day
	17	18	3-2-2 Week 2 2-3-2 Week 3 Special cartridge change: move cassette 3 from old cartridge to new.	20	21	22	23
	Alternate Sample Change Day	Alternate Sample Change Day	IMPROVE Particle Sampling Day	Alternate Sample Change Day	Alternate Sample Change Day	IMPROVE Particle Sampling Day	
	24	25	3-2-2 Week 3 2-3-2 Week 1	27	28	29	30
		IMPROVE Particle Sampling Day	Change IMPROVE Particle cartridges	Alternate Sample Change Day	IMPROVE Particle Sampling Day		



JULY 2018

SUNDAY	MONDAY	TUESDAY	WEDNESDAY	THURSDAY	FRIDAY	SATURDAY
1	2	3-2-2 Week 1 2-3-2 Week 2	Independence Day 4	5	6	7
IMPROVE Particle Sampling Day	Alternate Sample Change Day	Change IMPROVE Particle cartridges	IMPROVE Particle Sampling Day			IMPROVE Particle Sampling Day
8	9	3-2-2 Week 2 2-3-2 Week 3 Special cartridge change: move cassette 3 from old cartridge to new.	11	12	13	14
Alternate Sample Change Day	Alternate Sample Change Day	IMPROVE Particle Sampling Day	Alternate Sample Change Day	Alternate Sample Change Day	IMPROVE Particle Sampling Day	
15	16	3-2-2 Week 3 2-3-2 Week 1	18	19	20	21
	IMPROVE Particle Sampling Day	Change IMPROVE Particle cartridges	Alternate Sample Change Day	IMPROVE Particle Sampling Day		
22	23	3-2-2 Week 1 2-3-2 Week 2	25	26	27	28
IMPROVE Particle Sampling Day	Alternate Sample Change Day	Change IMPROVE Particle cartridges	IMPROVE Particle Sampling Day			IMPROVE Particle Sampling Day
29	30	3-2-2 Week 2 2-3-2 Week 3 Special cartridge change: move cassette 3 from old cartridge to new.	1	2	JUNE 2018 S M T W T F S 1 2 3 4 5 6 7 8 9 10 11 12 13 14 15 16	AUGUST 2018 S M T W T F S 1 2 3 4 5 6 7 8 9 10 11 12 13 14 15 16 17 18
Alternate Sample Change Day	Alternate Sample Change Day	IMPROVE Particle Sampling Day	Alternate Sample Change Day	Alternate Sample Change Day	17 18 19 20 21 22 23 24 25 26 27 28 29 30	19 20 21 22 23 24 25 26 27 28 29 30 31



AUGUST 2018

	SUNDAY	MONDAY	TUESDAY	WEDNESDAY	THURSDAY	FRIDAY	SATURDAY
	JULY 2018 S M T W T F S 1 2 3 4 5 6 7	SEPTEMBER 2018 SMTWTFS	3-2-2 Week 2 2-3-2 Week 3	1	2	3	4
•	8 9 10 11 12 13 14 15 16 17 18 19 20 21 22 23 24 25 26 27 28	2 3 4 5 6 7 8 9 10 11 12 13 14 15 16 17 18 19 20 21 22	Special cartridge change: move cassette 3 from old cartridge to new. IMPROVE Particle	Alternate Sample	Alternate Sample	IMPROVE Particle	
	29 30 31	²³ ₃₀ 24 25 26 27 28 29	Sampling Day 3-2-2 Week 3 7	Change Day	Change Day	Sampling Day	11
	5	IMPROVE Particle Sampling Day	2-3-2 Week 1 Change IMPROVE Particle cartridges	Alternate Sample Change Day	IMPROVE Particle Sampling Day	10	"
	12	13	3-2-2 Week 1 2-3-2 Week 2	15	16	17	18
	IMPROVE Particle Sampling Day	Alternate Sample Change Day	Change IMPROVE Particle cartridges	IMPROVE Particle Sampling Day			IMPROVE Particle Sampling Day
	19	20	3-2-2 Week 2 2-3-2 Week 3 Special cartridge change: move cassette 3 from old cartridge to new.	22	23	24	25
	Alternate Sample Change Day	Alternate Sample Change Day	IMPROVE Particle Sampling Day	Alternate Sample Change Day	Alternate Sample Change Day	IMPROVE Particle Sampling Day	
	26	27	3-2-2 Week 3 2-3-2 Week 1	29	30	31	1
		IMPROVE Particle Sampling Day	Change IMPROVE Particle cartridges	Alternate Sample Change Day	IMPROVE Particle Sampling Day		



SEPTEMBER 2018

SUNDAY	MONDAY	TUESDAY	WEDNESDAY	THURSDAY	FRIDAY	SATURDAY
26	27	3-2-2 Week 3 2-3-2 Week 1	29	30	31	1
	IMPROVE Particle Sampling Day	Change IMPROVE Particle cartridges	Alternate Sample Change Day	IMPROVE Particle Sampling Day		
2	Labor Day 3	3-2-2 Week 1 2-3-2 Week 2	5	6	7	8
IMPROVE Particle Sampling Day	Alternate Sample Change Day	Change IMPROVE Particle cartridges	IMPROVE Particle Sampling Day			IMPROVE Particle Sampling Day
9	10	3-2-2 Week 2 2-3-2 Week 3 Special cartridge change: move cassette 3 from old cartridge to new.	12	13	14	15
Alternate Sample Change Day	Alternate Sample Change Day	IMPROVE Particle Sampling Day	Alternate Sample Change Day	Alternate Sample Change Day	IMPROVE Particle Sampling Day	
16	17	3-2-2 Week 3 2-3-2 Week 1	19	20	21	22
	IMPROVE Particle Sampling Day	Change IMPROVE Particle cartridges	Alternate Sample Change Day	IMPROVE Particle Sampling Day		
23	24	3-2-2 Week 1 2-3-2 Week 2	26	27	28	29
IMPROVE Particle Sampling Day	Alternate Sample Change Day	Change IMPROVE Particle cartridges	IMPROVE Particle Sampling Day			IMPROVE Particle Sampling Day
Alternate Sample	1 Alternate Sample	3-2-2 Week 2 2-3-2 Week 3 Special cartridge change: move cassette 3 from old cartridge to new. IMPROVE Particle	3 Alternate Sample	4 Alternate Sample	AUGUST 2018 S M T W T F S 1 2 3 4 5 6 7 8 9 10 11 12 13 14 15 16 17 18 19 20 21 22 23 24 25	OCTOBER 2018 S M T W T F S 1 2 3 4 5 6 7 8 9 10 11 12 13 14 15 16 17 18 19 20 21 22 23 24 25 26 27
Change Day	Change Day	Sampling Day	Change Day	Change Day	26 27 28 29 30 31	28 29 30 31



NORTH DAKOTA BADLANDS, Theodore Roosevelt National Park, ND (THRO1) Josh Grant

OCTOBER 2018

SUNDAY	MONDAY	TUESDAY	WEDNESDAY	THURSDAY	FRIDAY	SATURDAY
30	1	3-2-2 Week 2 2-3-2 Week 3 Special cartridge change: move cassette 3 from old cartridge to new.	3	4	5	6
Alternate Sample Change Day	Alternate Sample Change Day	IMPROVE Particle Sampling Day	Alternate Sample Change Day	Alternate Sample Change Day	IMPROVE Particle Sampling Day	
7	Columbus Day 8	3-2-2 Week 3 2-3-2 Week 1	10	11	12	13
	IMPROVE Particle Sampling Day	Change IMPROVE Particle cartridges	Alternate Sample Change Day	IMPROVE Particle Sampling Day		
14	15	3-2-2 Week 1 2-3-2 Week 2	17	18	19	20
IMPROVE Particle Sampling Day	Alternate Sample Change Day	Change IMPROVE Particle cartridges	IMPROVE Particle Sampling Day			IMPROVE Particle Sampling Day
21	22	3-2-2 Week 2 2-3-2 Week 3 Special cartridge change: move cassette 3 from old cartridge to new.	24	25	26	27
Alternate Sample Change Day	Alternate Sample Change Day	IMPROVE Particle Sampling Day	Alternate Sample Change Day	Alternate Sample Change Day	IMPROVE Particle Sampling Day	
28	29	3-2-2 Week 3 2-3-2 Week 1	31	1	SEPTEMBER 2018 S M T W T F S 1 2 3 4 5 6 7 8 9 10 11 12 13 14 15	NOVEMBER 2018 S M T W T F S 1 2 3 4 5 6 7 8 9 10 11 12 13 14 15 16 17
	IMPROVE Particle Sampling Day	Change IMPROVE Particle cartridges	Alternate Sample Change Day	IMPROVE Particle Sampling Day	16 17 18 19 20 21 22 23 24 25 26 27 28 29	18 19 20 21 22 23 24 25 26 27 28 29 30




NOVEMBER 2018

SUN	IDAY	MONDAY	TUESDAY	WEDNESDAY	THURSDAY	FRIDAY	SATURDAY
S M T V 1 2 3 7 8 9 1		DECEMBER 2018 S M T W T F S 1 2 3 4 5 6 7 8 9 10 11 12 13 14 15 16 17 18 19 20 21 22 23 24 31 25 26 27 28 29	3-2-2 Week 3 2-3-2 Week 1 Change IMPROVE Particle cartridges	Alternate Sample Change Day	1 IMPROVE Particle Sampling Day	2	3
	4	5	3-2-2 Week 1 2-3-2 Week 2	7	8	9	10
	E Particle ing Day	Alternate Sample Change Day	Change IMPROVE Particle cartridges	IMPROVE Particle Sampling Day			IMPROVE Particle Sampling Day
Veteran	ŕ	12	3-2-2 Week 2 2-3-2 Week 3 Special cartridge change: move cassette 3 from old cartridge to new.	14	15	16	17
	e Sample ge Day	Alternate Sample Change Day	IMPROVE Particle Sampling Day	Alternate Sample Change Day	Alternate Sample Change Day	IMPROVE Particle Sampling Day	
	18	19 IMPROVE Particle	3-2-2 Week 3 2-3-2 Week 1	21	Thanksgiving Day 22 IMPROVE Particle	23	24
		Sampling Day	Change IMPROVE Particle cartridges	Alternate Sample Change Day	Sampling Day		
	25	26	3-2-2 Week 1 2-3-2 Week 2	28	29	30	1
	E Particle ing Day	Alternate Sample Change Day	Change IMPROVE Particle cartridges	IMPROVE Particle Sampling Day			IMPROVE Particle Sampling Day



DECEMBER 2018

SUNDAY	MONDAY	TUESDAY	WEDNESDAY	THURSDAY	FRIDAY	SATURDAY
25	26	3-2-2 Week 1 2-3-2 Week 2	28	29	30	1
IMPROVE Particle Sampling Day	Alternate Sample Change Day	Change IMPROVE Particle cartridges	IMPROVE Particle Sampling Day			IMPROVE Particle Sampling Day
2	3	3-2-2 Week 2 2-3-2 Week 3 Special cartridge change: move cassette 3 from old cartridge to new.	5	6	7	8
Alternate Sample Change Day	Alternate Sample Change Day	IMPROVE Particle Sampling Day	Alternate Sample Change Day	Alternate Sample Change Day	IMPROVE Particle Sampling Day	
9	10	3-2-2 Week 3 2-3-2 Week 1	12	13	14	15
	IMPROVE Particle Sampling Day	Change IMPROVE Particle cartridges	Alternate Sample Change Day	IMPROVE Particle Sampling Day		
16	17	3-2-2 Week 1 2-3-2 Week 2	19	20	21	22
IMPROVE Particle Sampling Day	Alternate Sample Change Day	Change IMPROVE Particle cartridges	IMPROVE Particle Sampling Day			IMPROVE Particle Sampling Day
23	24	Christmas Day 25 3-2-2 Week 2 2-3-2 Week 3 Special cartridge change: move cassette 3 from old cartridge to new.	26	27	28	29
		IMPROVE Particle Sampling Day	Alternate Sample Change Day	Alternate Sample Change Day	IMPROVE Particle Sampling Day	
30	31	1	2	3	NOVEMBER 2018 S M T W T F S 1 2 3 4 5 6 7 8 9 10 11 12 13 14 15 16 17	JANUARY 2019 S M T W T F S 1 2 3 4 5 6 7 8 9 10 11 12 13 14 15 16 17 18 19
	IMPROVE Particle Sampling Day				18 19 20 21 22 23 24 25 26 27 28 29 30	20 21 22 23 24 25 26 27 28 29 30 31



Photographs taken by IMPROVE Field Engineer, Josh Grant, and IMPROVE Steering Committee Chair, Scott Copeland. Cover Photo: TITCOMB BASIN CASCADE Scott Copeland

